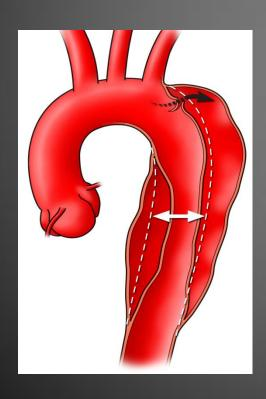
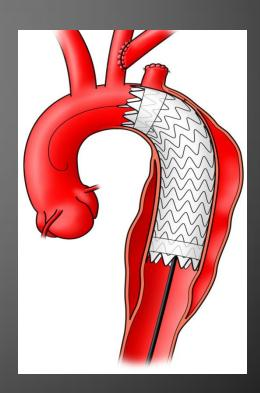
ADSORB 1 year Data

Eric Verhoeven for the ADSORB Trial participants
On behalf of Jan Brunkwall

Acute Dissection: Stent Graft OR Best Medical Therapy Prospective Randomised trial





Study Objective Acute uncomplicated type B aortic dissection

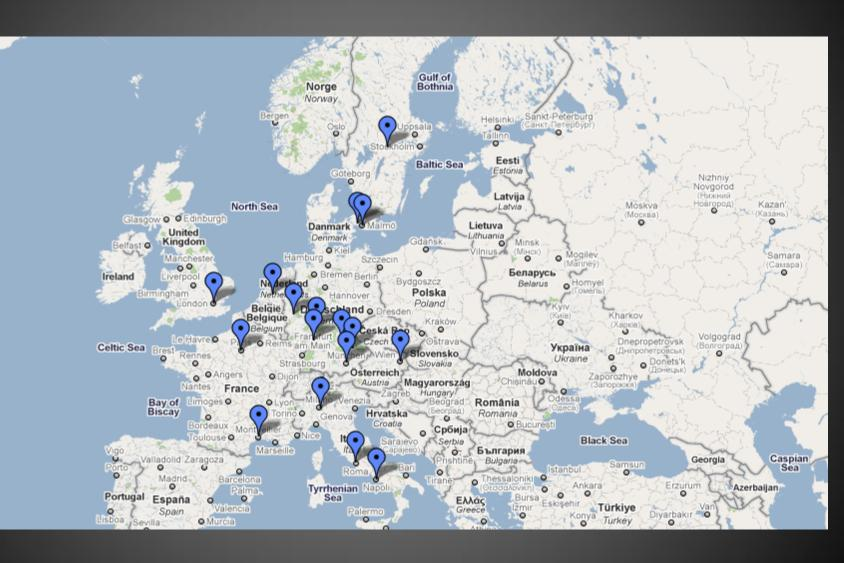
Safety and efficacy of stent grafting with the

GORE® TAG® Device and BMT

compared to

BMT alone

ADSORB Study Sites



Primary 1 year Efficacy Endpoint is freedom from:

Incomplete or no false lumen thrombosis

Aortic dilatation

Aortic rupture (descending thoracic aorta or abdominal aorta)

Demographics

	TAG+BMT	BMT
N	30	31
Male (%)	70.0	87.1
Age (years)	60.1	60.7
Mean (Std Dev)	(10.5)	(13.4)
Body Mass Index	27.8	27.7
(BMI)	(5.3)	(4.1)
Mean (Std Dev)		(• • -)

Symptom Onset to Randomization

	TAG+BMT	BMT
N	30	31
(Days) Median	4.57	4.77
Range	(0.29, 13.25)	(0.26, 14.27)

Randomization to TAG Placement

	TAG+BMT
N	30
(Days) Median	Λ
Median	0.88
Range	(0.06, 4.75)

BMT to TAG Crossovers <4days

Case 1.

Aortic Dilatation

Case 2.

Mesenteric Ischemia

Case 3.

Difficult blood pressure control → retrograde dissection

TAG to BMT Crossovers

Case 1:

Patient withdrew consent prior to procedure

Case 2:

Secondary imaging performed indicated insufficient proximal landing zone

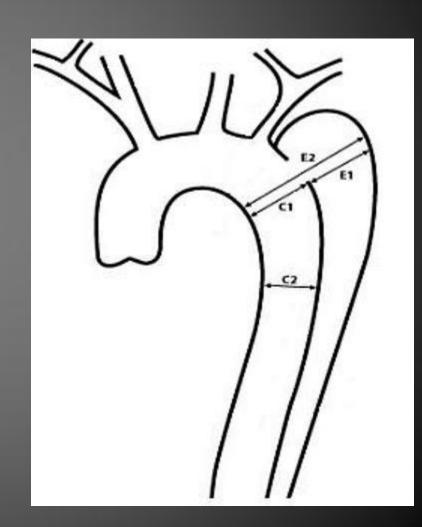
Core Lab Measurements Definitions

C1 = Maximum diameter of True Lumen

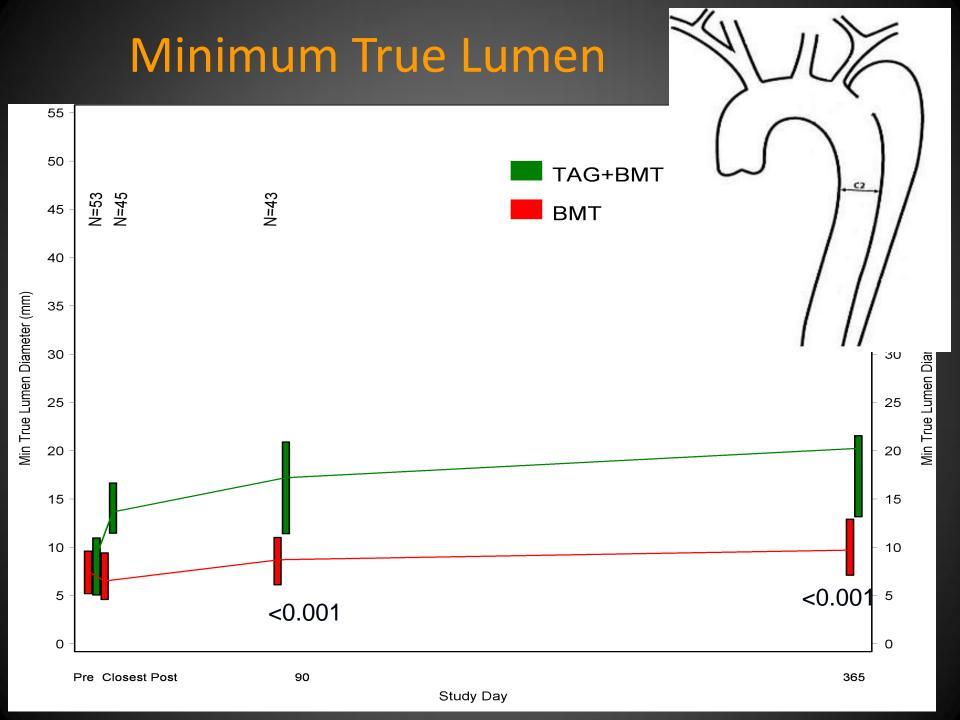
C2 = Minimum diameter of True Lumen

E1 = Maximum diameter of False Lumen

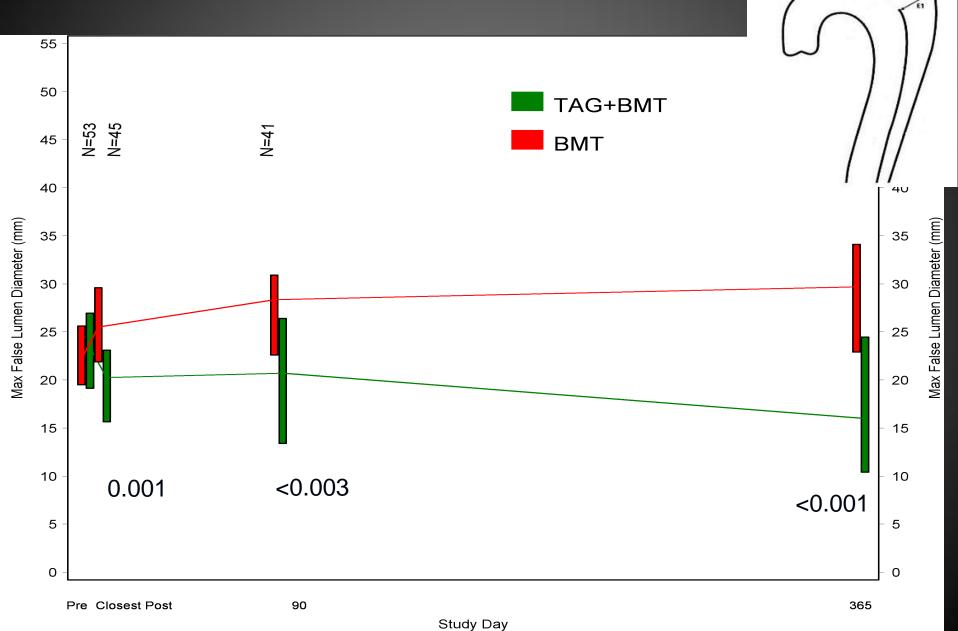
E2 = Overall transverse aortic diameter



Maximum True Lumen **TAG+BMT** N=53 N=45 **BMT** Max True Lumen Diameter (mm) Max True Lumen Diameter (mm) < 0.001 Pre Closest Post Study Day



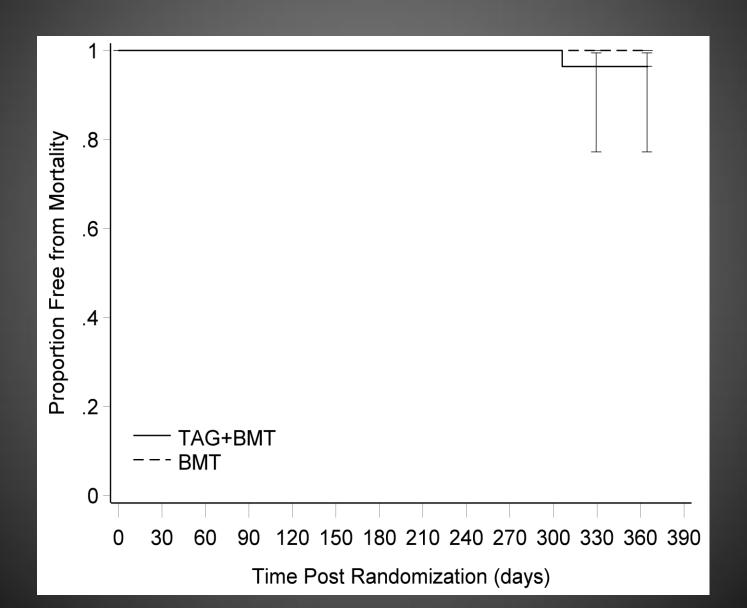
Maximum False Lumen



Overall Diameter



1 year Mortality



Summary

Successful enrolment of subjects within the acute (< 14 days) classification for type B aortic dissection

10% uncomplicated became complicated within a few days of randomization

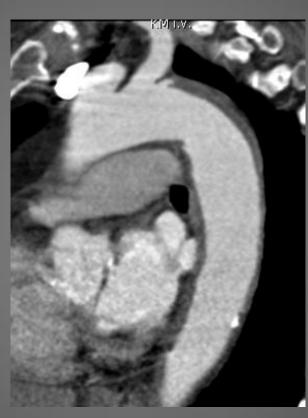
No 30-day mortality reported in either treatment group

Summary

Aortic remodelling at 1 year (p<0.001) favoured TAG+BMT arm

Acute Type B case....







Feb 10

Feb 17

April 4



